

# MODULE 1: Challenging Students While Addressing Different Needs: An Introduction

# **EDUCATE Project**



Funded by the ERASMUS+ Programme of the European Union







© 2018 © Revised 2020

University of Cyprus Marino Institute of Education and Trinity College Dublin National and Kapodistrian University Athens Instituto de Educação, Universidade de Lisboa Cyprus Pedagogical Institute Committee of School Development and Improvement, Ministry of Education and Culture of Cyprus Terra Santa College


This project, entitled "Enhancing Differentiated Instruction and Cognitive Activation in Mathematics Lessons by Supporting Teacher Learning (EDUCATE)" has been funded with support from the European Commission. This publication reflects the views only of the authors, and the Commission cannot be held responsible for any use which may be made of the information contained therein.





Organization	People <sup>1</sup>
University of Cyprus	Dr. Charalambous Y. Charalambos Professor Constantinou Constantinos Georgiou Chloe Georgiou Kassandra Kasapi Evridiki Professor Koutselini Mary Dr. Olympiou George Dr. Philippou Stavroula Professor Pitta-Pantazi Demetra
An Associated College of Trinity College Dublin, the University of Dublin INSTITUTE OF EDUCATION	Burke Damien Concarr Ann Dr. Delaney Seán Dr. Gurhy Ann Marie Dr. Prendergast Mark Purtill Trevor Timmins Paul
HELLENIC REPUBLIC National and Kapodistrian University of Athens	Professor Potari Despina Dr. Psycharis Giorgos Dr. Triantafillou Chryssavgi Professor Zachariades Theodossios
UISBOA MYELINAR	Professor da Ponte João Pedro Dr. Guimarães Henrique Dr. Henriques Ana Dr. Santos Leonor Dr. Oliveira Hélia
CYPRUS PEDAGOGICAL INSTITUTE	Dr. Agathangelou Sofia Dr. Christofidou Elena Dr. Papadouris Nicos
MINISTRY OF EDUCATION, CULTURE SPORT AND YOUTH	Demosthenous Christos Ioannides Stelios Dr. Kythreotis Andreas Dr. Savvides Yiannis Dr. Stylianides Marios Dr. Theodorides Andreas Theodorou Rodoula Dr. Yiallourides George
	Dr. Michaeloudes George Nicolaou Savvas

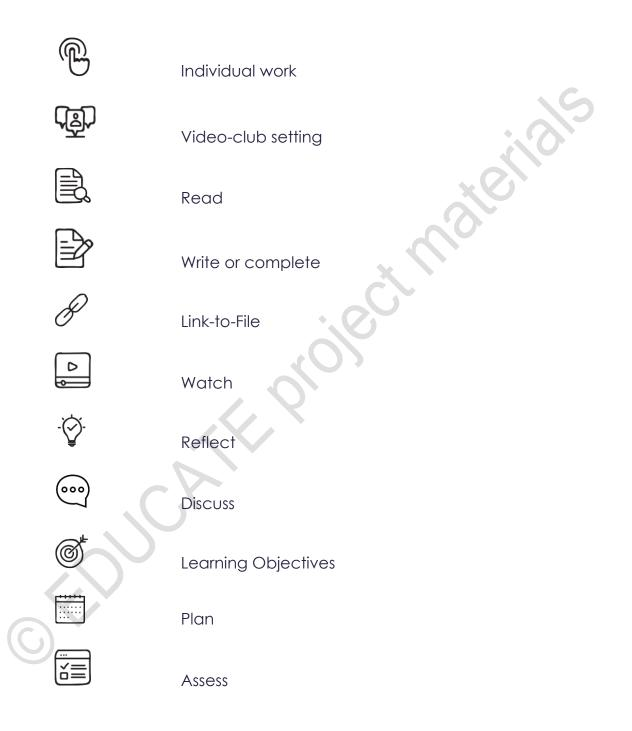
<sup>&</sup>lt;sup>1</sup> All names are listed in alphabetical order.





# **SYMBOLS**

Next to each activity there is one or more of the following symbols:







# **CASE OF PRACTICE 1**

## Focusing on Mathematically Challenging Tasks

Overview	
CONTACT HOURS	2 hours
	Videoclips; Tasks; the
TYPE OF RESOURCES	Mathematical Task Framework
	Discussing how task unfolding
	can offer different learning
EMPHASES	opportunities for students

### Activities

### **Opening Activity**

000

# (1) Brainstorming Activity

 Based on the videos you observed in the introductory activity of this module, what do you think we can do, as teachers, to create a productive space for engaging students in mathematical thinking and reasoning? What do we (often inadvertently) do that might hinder such attempts?



(2) There are several ways in which we, as teachers, might create or lessen students' opportunities to engage in mathematical thinking and reasoning. A group of U.S. researchers has proposed the *Mathematical Task Framework* (hereafter called MTF) to help us better classify these ways and through that make more deliberate and informed decisions about the opportunities we create for our students' thinking. Look at the figure below and read the brief introduction to the MTF that appears below; then consider the question that follows.





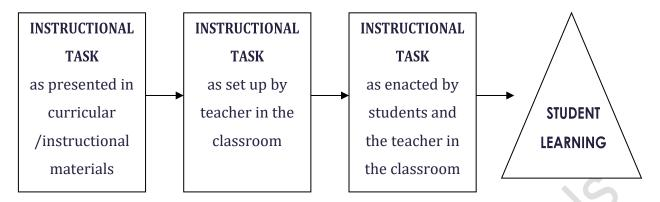


Fig.1. The Mathematical Task Framework (adapted from Stein et al., 2000).

### About MTF: What Does it Tell Us and How Can it Be Used?

What does the MTF suggest? According to the MTF, instructional tasks pass through three stages: first, as they are presented in curriculum materials or in the handouts that the teacher prepares for her/his students (task selection); second, as they are set up by the teacher in the classroom during the launching (task presentation) of the task; and third, as they are enacted/implemented during the lesson, while the students and the teacher interact while solving these tasks (task enactment). Figure 1 captures these phases of task unfolding, emphasizing that what ultimately determines student learning is not only the selection of mathematically challenging tasks, but how these tasks unfold during instruction.

How can MTF be utilized? Over the past years, MTF has been used both as a research tool to examine instructional quality with respect to task unfolding but also as a professional development tool to sensitize teachers to the importance of attending to how the challenging aspects of a task might be altered during instruction, especially during the phases of task presentation and enactment/implementation.

Reflecting on your previous lessons, in which area(s)-(a) task selection, (b) task presentation, and (c) task enactment-do you feel that you face more difficulties when trying to enhance your students' opportunities to engage in mathematically challenging work? Why do you think so?

If you are a prospective teacher, based on the experiences you might have, in which of • those areas do you anticipate that you might face more difficulties? Why do you think so?





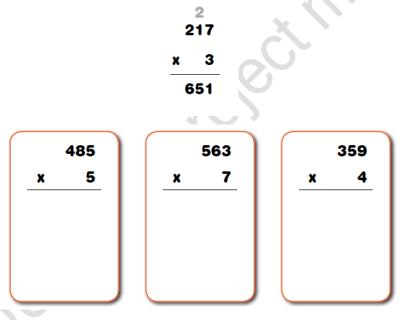
The activities that follow will provide you with opportunities to discuss how different decisions we make as teachers, during the phases of task selection, presentation, and enactment can create different opportunities for student learning.

### Activity 1 – Focusing on Task Selection

In this activity you will be exposed to different tasks. Read them carefully and then consider the questions that follow.

#### <u>Task 1 (Grade 4):</u>

Figure out the product in each case, using the approach shown in the worked-out example below:



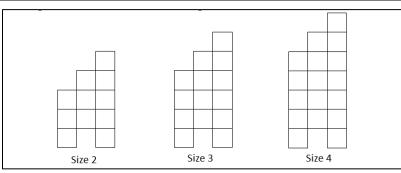
Source: adapted from http://archeia.moec.gov.cy/sd/7/meros\_2\_enotites\_4\_6.pdf

#### <u>Task 2 (Grade 5):</u>

Alex uses identical tiles to make different-sized chair designs for a school art project. The pictures on your sheet show the first three designs created – size 2, size 3 and size 4.







Alex wanted to make a chair of Size 50. How many tiles would he need?

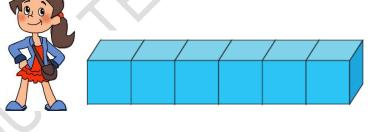
#### Task 3 (Grade 5):

<u>5)</u> :		C
Complete the following	ng multiplications facts	in one minute or less
2X3=	5X4=	10X6=
4X7=	8X10=	8X4=
9X5=	3X4=	5X5=
6X8=	7X9=	2X6=
3X9=	8X7=	9X2=

Source: Task Sorting Activity (Smith, Stein, Arbaugh, Brown, & Mossgrove, 2004, p. 57)

#### Task 4 (Grade 4):

The picture below represents 2/3 of Helen's train. How many cubes will Helen's train include in total?



Consider these four tasks and try to classify them according to how mathematically challenging they are (low vs. high), taking into account the corresponding target student audience.





Task	Level of Challenge (Low vs. High)
1	
2	
3	
4	



Discuss with your colleagues:

- What makes a task mathematically challenging?
- What challenges might you encounter in your practice in selecting such tasks for your teaching? How might you and/or your colleagues tackle these challenges?

### Activity 2 – Focusing on Task Implementation

Almost twenty years ago, the National Council of Teachers of Mathematics (NCTM) in the USA has recognized the key role that teachers have not only in selecting mathematically challenging tasks (or using such tasks from their textbooks/curriculum materials), but mostly in how they interact with these tasks with their students. In particular, NCTM (2000) noted:

"Worthwhile tasks alone are not sufficient for effective teaching. Teachers must also decide what aspects of a task to highlight, how to organize and orchestrate the work of the students, what questions to ask to challenge those with varied levels of expertise, and how to support students without taking over the process of thinking for them, and thus, eliminating the challenge" (p. 19).

In this activity, we will consider how different teacher actions during task presentation and implementation might shape the opportunities afforded to students for mathematical thinking and reasoning. Toward this end, we will consider a task and discuss its enactment in the class.





# MATHEMATICAL TASK

Geometry (Grade 2)

**Context:** In this task, the teacher gives the students different pattern blocks (equilateral triangles, rhombi, squares, circles, trapezia) and asks them to figure out which can cover a given rectangular surface. An example of a teacher handout related to this task is shown below.

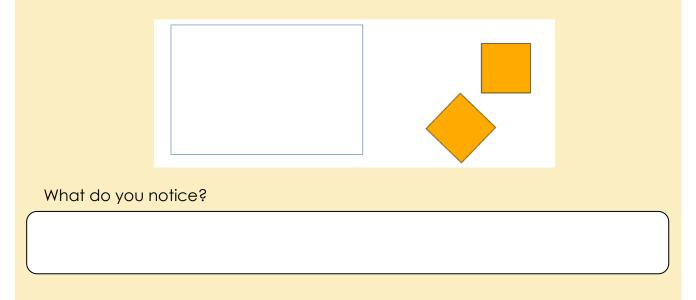
#### Task:

Use the green triangles of pattern blocks to cover the surface below.



What do you notice?

Now, use the orange squares of pattern blocks to cover the surface below.









(student autonomous work and whole class discussion) of the task shown above.

#### Video-clip

**Context:** We will observe a lesson from a Grade-2 class in Cyprus. The goal of this lesson was to help students to work with non-conventional units of area measurement to help them conclude that the best unit of measurement is the one that corresponds to a square with a size of one unit. The first task in this lesson asked students to compare two given surfaces, one made up of rhombi and another made up of triangles, to help them conclude that to make such a comparison a common unit of measurement was needed. The task shown above was the second in a row and it intended to help students understand that the square was the best unit of measurement for the given rectangular area. The next task was intended to help students investigate the suitability of squares of different sizes. We will watch three clips, one related to the teacher's launching of the task, one related to students' autonomous work, and a third one pertaining to the whole-class discussion.



000

Discuss with your colleagues:

- What is the level of challenge of the task, as presented in the teacher-made materials?
- Is the challenge maintained or is it modified during the unfolding of this task?
- What are the teacher actions that contribute to the maintenance or to the change in the mathematical challenge each time?

Based on your discussion above, working with your colleagues:

Identify some teacher's actions that contribute to presenting and enacting the task at a mathematically challenging level.

Launching	Autonomous Work	Whole Class Discussion







For our next meeting:

Select a mathematically challenging task from your textbook/curriculum materials that is included in one of the lessons you're expected to teach.

Work on this task with your students and videotape its presentation and implementation (student autonomous work and whole class discussion).



Before our next meeting, watch your videotaped lesson, and consider the level of challenge during its presentation and implementation.



Select two short excerpts (from task launching, student autonomous work, or wholeclass discussion) that you would like to share with your colleagues. These excerpts should be illustrating either instances in which the mathematical challenge was maintained or instances in which it changed.

### **Closing Activity**

Revisit the four-quadrant diagram in the introductory activity of this module, and consider where you will see your teaching being placed *during your next lessons*:





- If you situated/placed it in a different spot compared to that of the introductory activity, jot down two things that you learned that helped you make this (even small) shift.
- If you placed it in more or less the same spot, jot down two things you would like to learn in next meetings that you envision helping you making a more substantive shift.